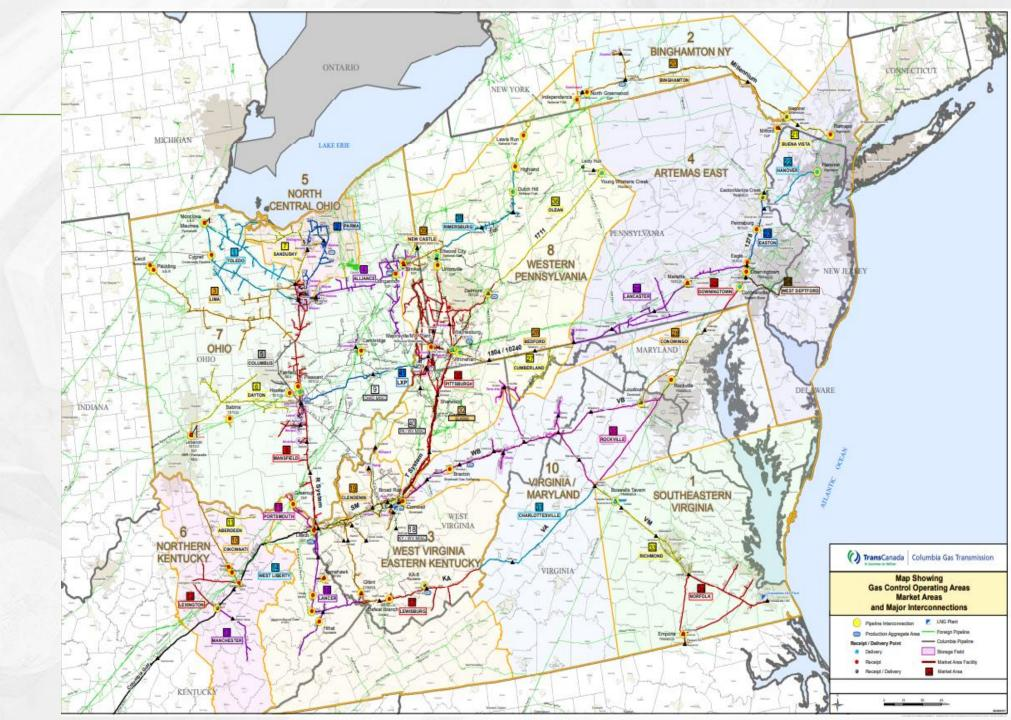
TC Energy

- 1. Columbia Gas Transmission (TCO)
 - Map, Operational Outlook & Storage Update
- 2. Millennium Pipeline Company (MPC)
 - Map, Operational Outlook
- 3. Portland Natural Gas Transmission System (PNGTS)
 - Map, Operational Outlook

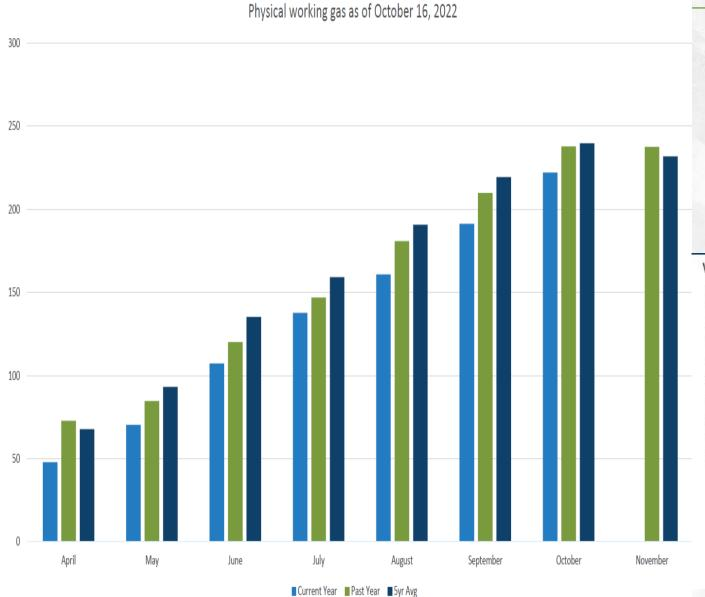
Operational notices for each pipeline can be viewed at https://ebb.tceconnects.com/infopost/

TCO

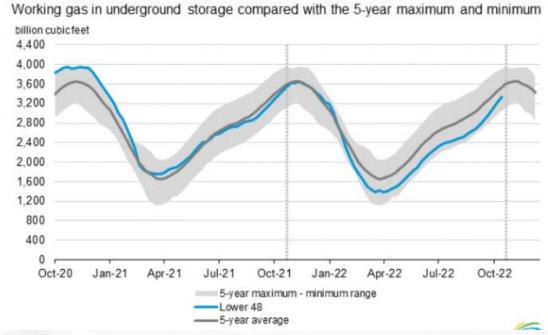
- 11,500 mile reticulated pipeline
- Access to 37
 storage fields
 with 282 Bcf of working gas
- Transport an average of 7.3 Bcf per day
- Gas Control in Charleston, WV



Storage inventory position – 2022 vs previous years

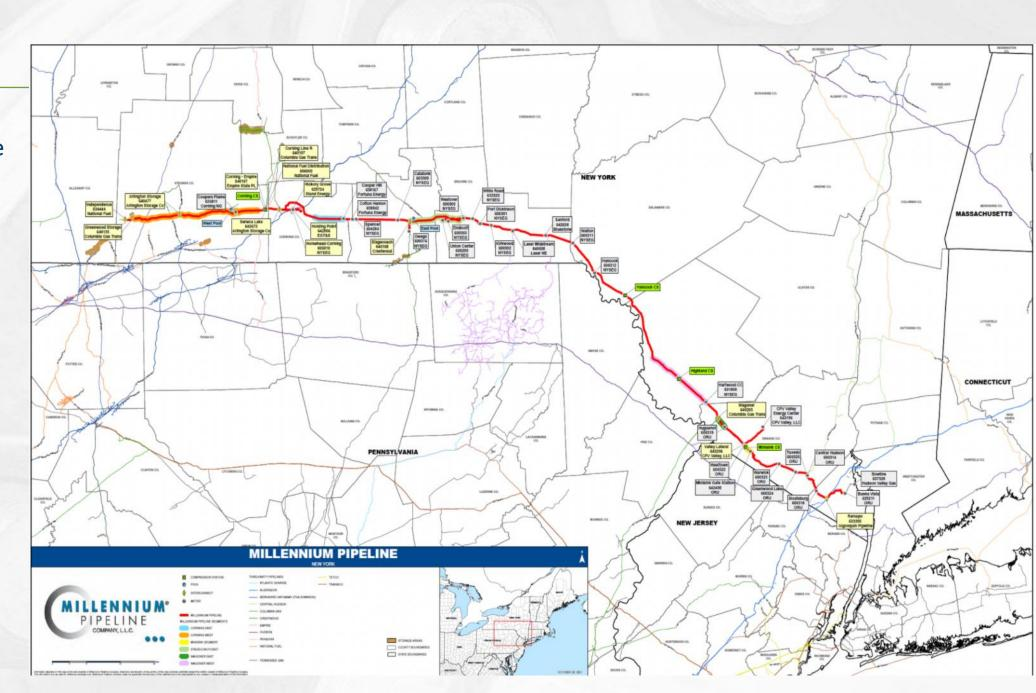


Date	TCO Storage Inventory (MMcf)
October 14, 2022	220,310
October 15, 2021	236,710
October 16, 2020	243,979



MPC

- 254 mile pipeline in NY
- No storage service offered
- FT-1 capacity:
- 1,247,269 Dth/d Wagoner West Segment
- 804,500 Dth/dCorning EastSegment
- Gas Control in Charleston, WV



PNGTS

- 188 mile pipeline from the NH Quebec border to Dracut MA (interconnect with TGP)
- In conjunction with M&NE Pipeline the Joint Facilities extend from Westbrook, ME to Dracut, MA
- No storage or LNG interconnects
- Firm transport capacity North to South:
- > 399,285 Dth/d
- WXP Phase 3 came into service Nov 1, '22 with 18,800 Dth/d
- · Gas Control in Charleston, WV

